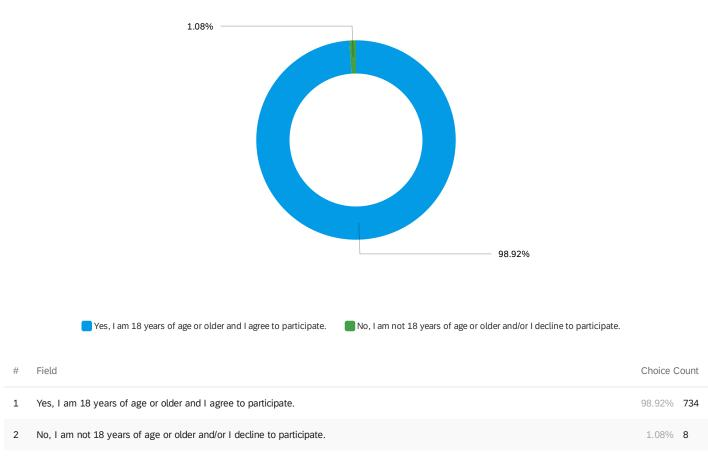
Default Report

Campus Climate Survey Spring 2021 May 12, 2021 12:20 PM EDT

Q1 - Do you agree to take the survey?

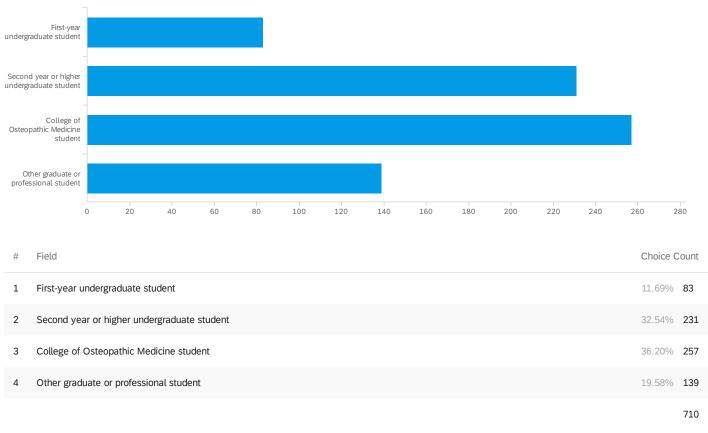
Q1 - Do you agree to take the survey?



742

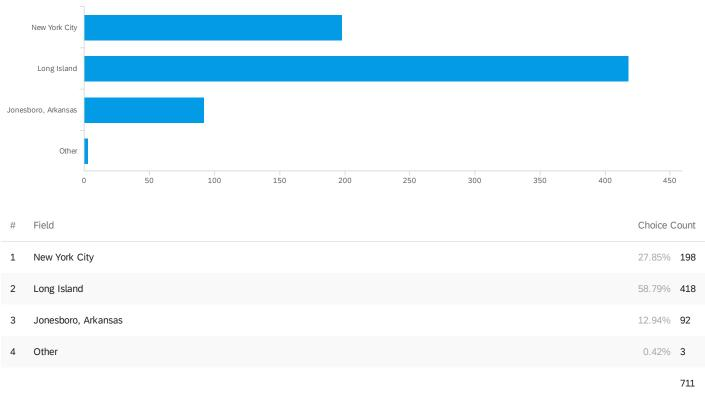
Showing rows 1 - 3 of 3

Q2 - What is your current class standing?



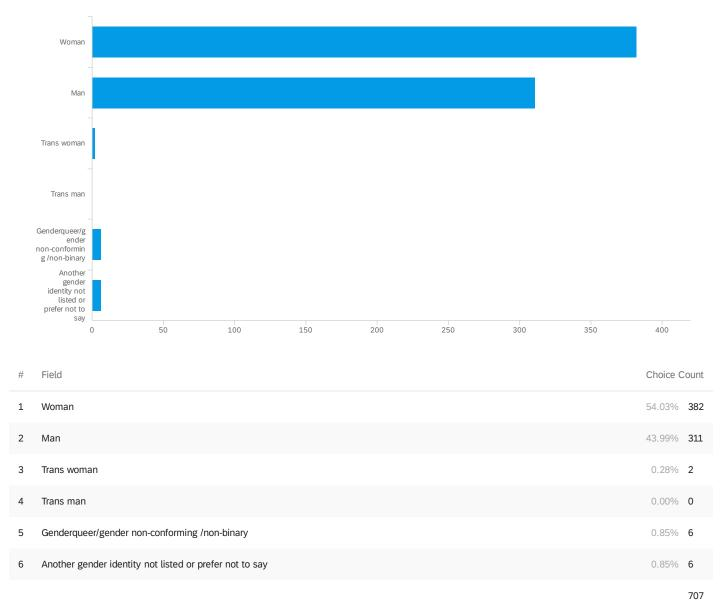
Showing rows 1 - 5 of 5



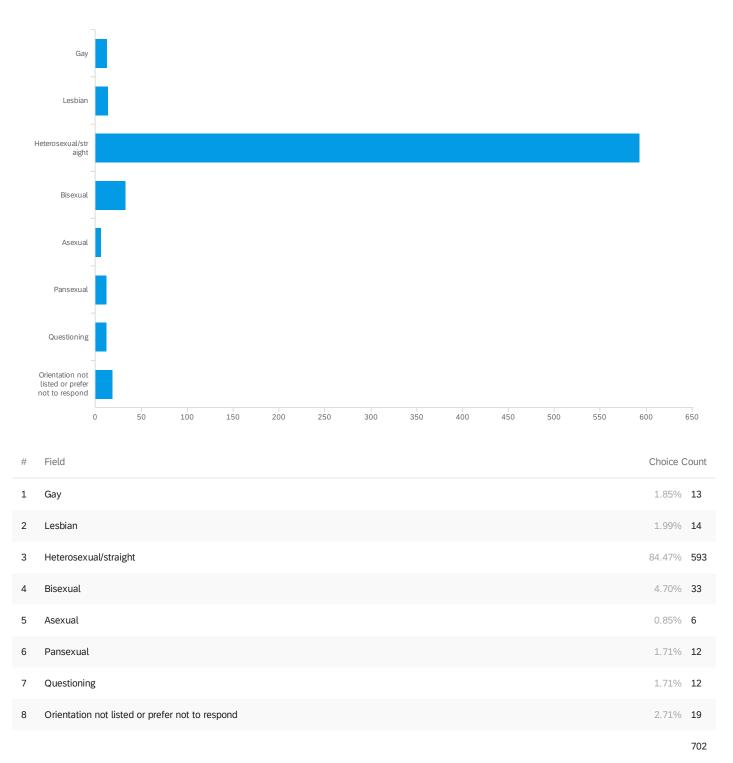


Showing rows 1 - 5 of 5



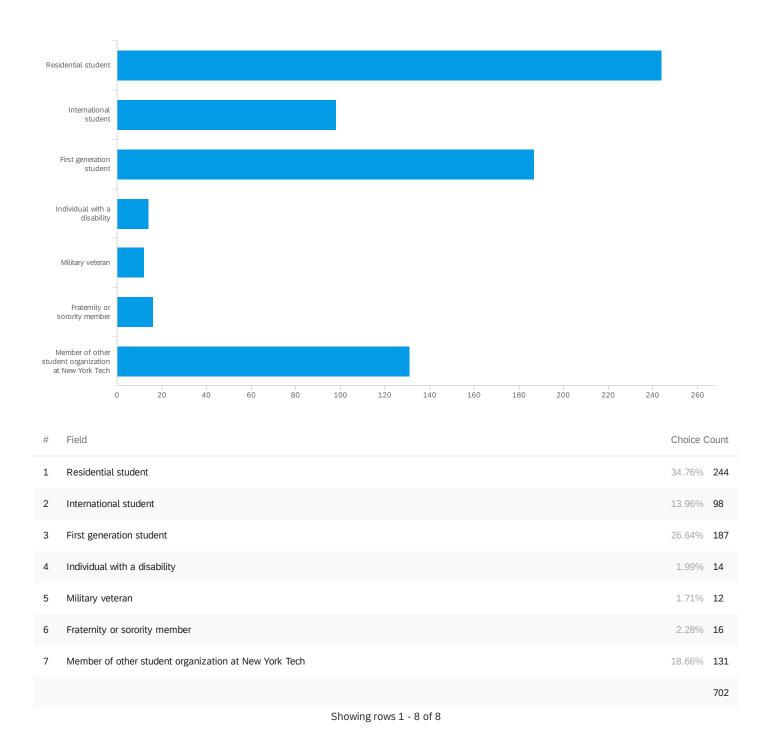


Showing rows 1 - 7 of 7

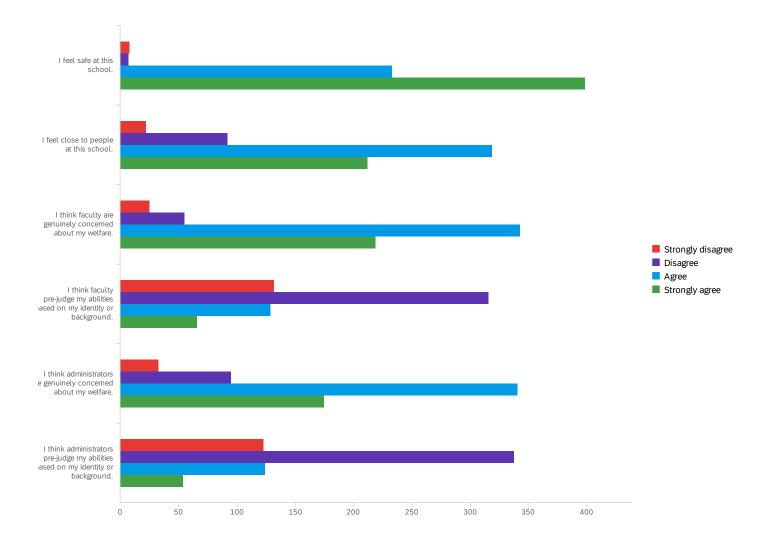


Q5 - What term best describes your sexual orientation?

Showing rows 1 - 9 of 9



Q6 - Do any of the following apply to you? (check all that apply)



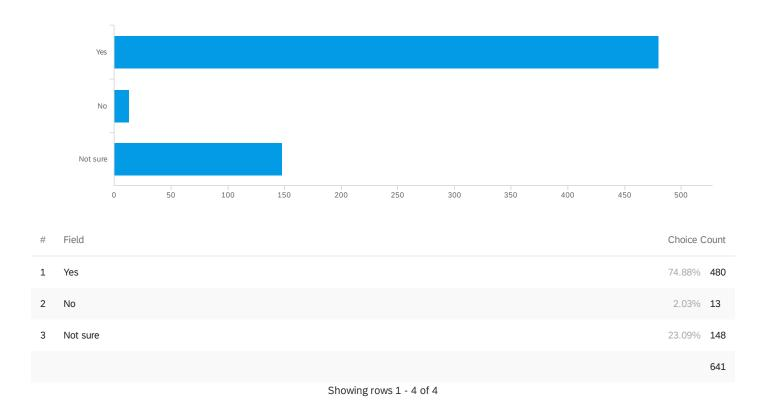
Q7 - Please indicate your level of agreement with the following statements.

#	Field	Minimum	Maximum	Mean	Std Deviation	Variance	Count
1	I feel safe at this school.	1.00	4.00	3.58	0.58	0.34	647
2	I feel close to people at this school.	1.00	4.00	3.12	0.77	0.59	645
3	I think faculty are genuinely concerned about my welfare.	1.00	4.00	3.18	0.74	0.55	642
4	I think faculty pre-judge my abilities based on my identity or background.	1.00	4.00	2.20	0.88	0.78	643
5	I think administrators are genuinely concerned about my welfare.	1.00	4.00	3.02	0.79	0.62	644
6	I think administrators pre-judge my abilities based on my identity or background.	1.00	4.00	2.17	0.83	0.70	639

#	Field	Strongly disagree	Disagree	Agree	Strongly agree	Total			
1	I feel safe at this school.	1.24% 8	1.08% 7	36.01% 233	61.67% 399	647			
2	I feel close to people at this school.	3.41% 22	14.26% 92	49.46% 319	32.87% 212	645			
3	I think faculty are genuinely concerned about my welfare.	3.89% 25	8.57% 55	53.43% 343	34.11% 219	642			
4	I think faculty pre-judge my abilities based on my identity or background.	20.53% 132	49.14% 316	20.06% 129	10.26% 66	643			
5	I think administrators are genuinely concerned about my welfare.	5.12% 33	14.75% 95	52.95% 341	27.17% 175	644			
6	I think administrators pre-judge my abilities based on my identity or background.	19.25% 123	52.90% 338	19.41% 124	8.45% 54	639			
	Showing rows 1 - 6 of 6								

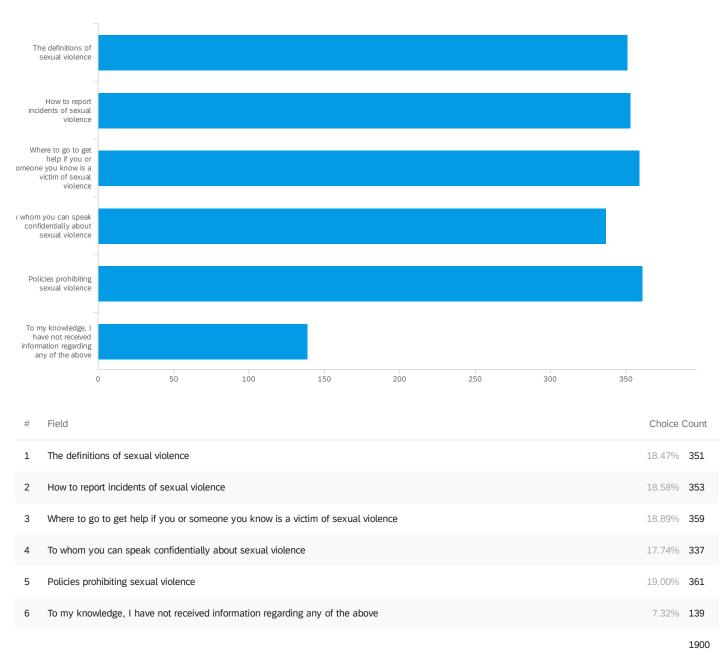
Q8 - My campus has policies and procedures specifically addressing sexual violence

(including sexual assault, sexual harassment, relationship violence, and stalking).



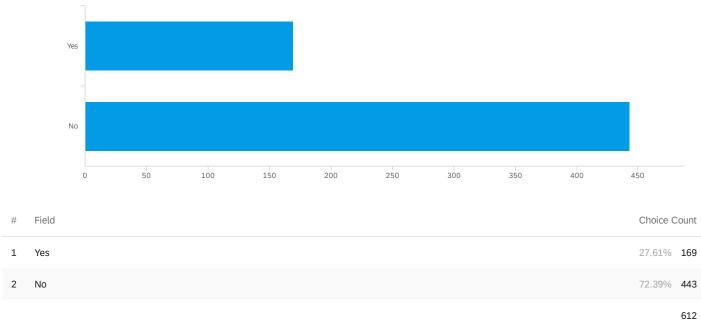
Q9 - Have you received written (e.g., brochures, emails) and/or verbal information (e.g.,

presentations, online training) from anyone at your campus about the following? (check all



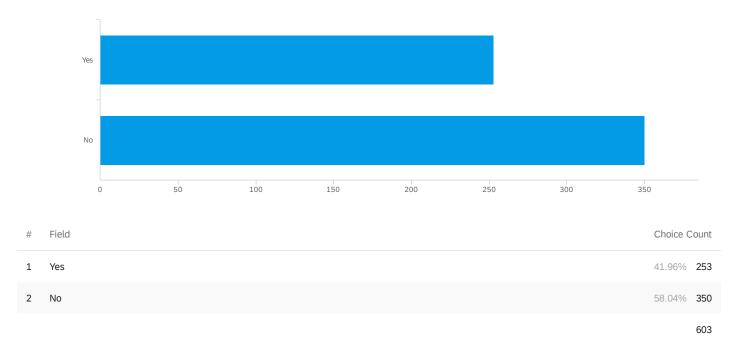
that apply)

Showing rows 1 - 7 of 7



Q10 - Do you know who the Title IX Coordinator is at New York Tech?

Showing rows 1 - 3 of 3



Q11 - Do you know how to find the Title IX Coordinator at New York Tech?

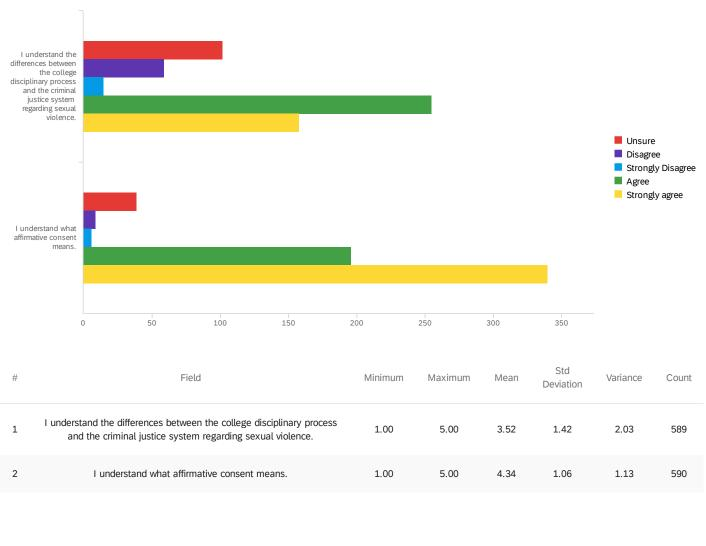
Showing rows 1 - 3 of 3

Q12 - What are the roles of the Title IX Coordinator in regard to sexual violence? (check



all that apply)

Showing rows 1 - 7 of 7

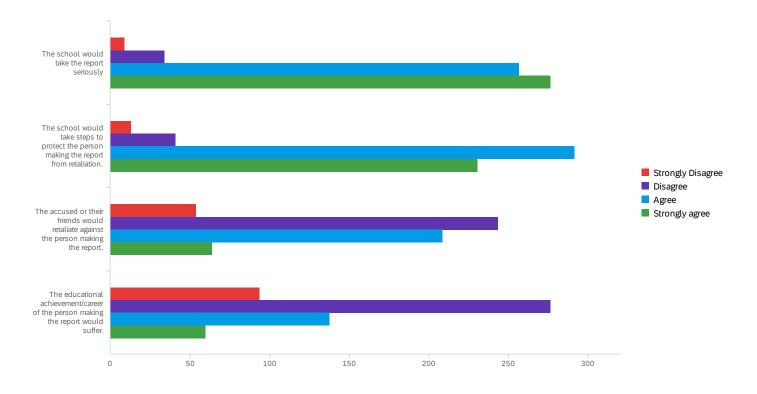


Q13 - Please indicate your level of agreement with the following statements.

#	Field	Unsure		Disagre	e	Strong Disagr		Agree	9	Strong agree		Total
1	I understand the differences between the college disciplinary process and the criminal justice system regarding sexual violence.	17.32% 1	102	10.02%	59	2.55%	15	43.29%	255	26.83%	158	589
2	I understand what affirmative consent means.	6.61% 3	39	1.53%	9	1.02%	6	33.22%	196	57.63%	340	590
Showing rows 1 - 2 of 2												

Q14 - Please rate your level of agreement with the following statements. If someone

reported an incident of sexual violence to a campus authority:

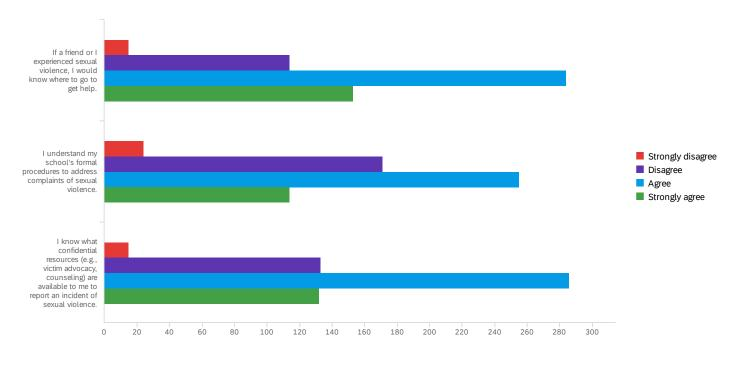


#	Field	Minimum	Maximum	Mean	Std Deviation	Variance	Count
1	The school would take the report seriously	1.00	4.00	3.39	0.67	0.45	577
2	The school would take steps to protect the person making the report from retaliation.	1.00	4.00	3.28	0.69	0.48	577
3	The accused or their friends would retaliate against the person making the report.	1.00	4.00	2.50	0.81	0.66	571
4	The educational achievement/career of the person making the report would suffer.	1.00	4.00	2.29	0.86	0.75	569

#	Field	Strongly Disagree	Disagree	Agree	Strongly agree	Total
1	The school would take the report seriously	1.56% 9	5.89% 34	44.54% 257	48.01% 277	577
2	The school would take steps to protect the person making the report from retaliation.	2.25% 13	7.11% 41	50.61% 292	40.03% 231	577

#	Field	Strongly Disagree	Disagree	Agree	Strongly agree	Total
3	The accused or their friends would retaliate against the person making the report.	9.46% 54	42.73% 244	36.60% 209	11.21% 64	571
4	The educational achievement/career of the person making the report would suffer.	16.52% 94	48.68% 277	24.25% 138	10.54% 60	569

Showing rows 1 - 4 of 4



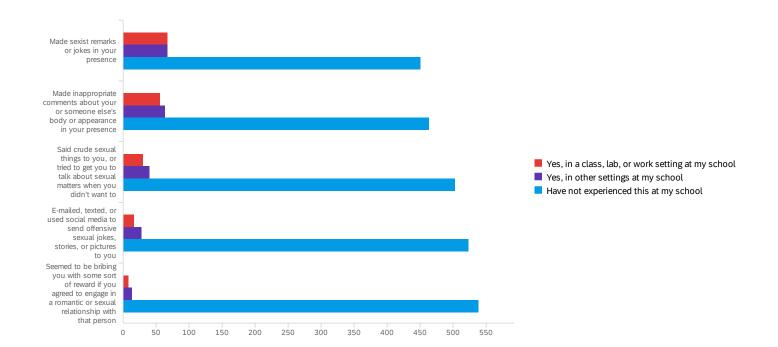
Q15 - Please rate your level of agreement with the following statements.

#	Field	Minimum	Maximum	Mean	Std Deviation	Variance	Count
1	If a friend or I experienced sexual violence, I would know where to go to get help.	1.00	4.00	3.02	0.76	0.58	566
2	I understand my school's formal procedures to address complaints of sexual violence.	1.00	4.00	2.81	0.80	0.64	564
3	I know what confidential resources (e.g., victim advocacy, counseling) are available to me to report an incident of sexual violence.	1.00	4.00	2.95	0.76	0.57	566

#	Field	Strongly disagree	Disagree	Agree	Strongly agree	Total
1	If a friend or I experienced sexual violence, I would know where to go to get help.	2.65% 15	20.14% 114	50.18% 284	27.03% 153	566
2	I understand my school's formal procedures to address complaints of sexual violence.	4.26% 24	30.32% 171	45.21% 255	20.21% 114	564
3	I know what confidential resources (e.g., victim advocacy, counseling) are available to me to report an incident of sexual violence.	2.65% 15	23.50% 133	50.53% 286	23.32% 132	566

Showing rows 1 - 3 of 3

Q16 - Has anyone done the following to you since the beginning of the school year (Fall

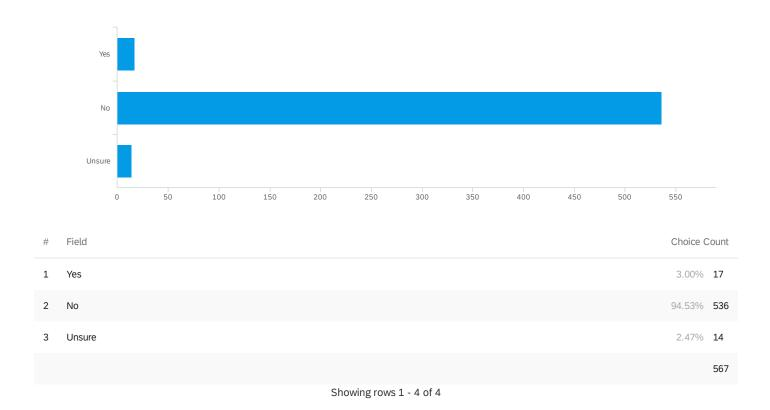


2020)? (select all that apply)

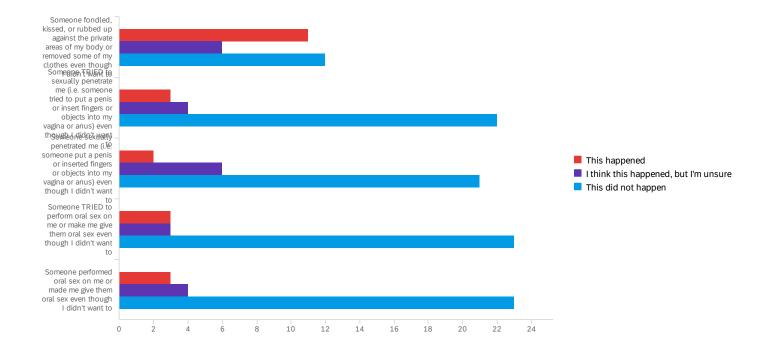
#	Field	Yes, in a class, lab, or work setting at my school	Yes, in other settings at my school	Have not experienced this at my school	Total
1	Made sexist remarks or jokes in your presence	11.45% 67	11.45% 67	77.09% 451	585
2	Made inappropriate comments about your or someone else's body or appearance in your presence	9.61% 56	10.81% 63	79.59% 464	583
3	Said crude sexual things to you, or tried to get you to talk about sexual matters when you didn't want to	5.24% 30	6.98% 40	87.78% 503	573
4	E-mailed, texted, or used social media to send offensive sexual jokes, stories, or pictures to you	2.82% 16	4.93% 28	92.25% 524	568
5	Seemed to be bribing you with some sort of reward if you agreed to engage in a romantic or sexual relationship with that person	1.43% 8	2.32% 13	96.25% 539	560

Showing rows 1 - 5 of 5

Q17 - Since the beginning of the current school year (fall 2020), have you had ANY of the following experiences? Someone fondled, kissed, or rubbed up against the private areas of my body or removed some of my clothes even though I didn't want to. Someone TRIED to sexually penetrate me (i.e. someone tried to put a penis or insert fingers or objects into my vagina or anus) even though I didn't want to. Someone sexually penetrated me even though I didn't want to. Someone TRIED to perform oral sex on me or make me give them oral sex even though I didn't want to. Someone performed oral sex on me or made me give them oral sex even though I didn't want to.



Q18 - If you experienced more than one incident of sexual violence or misconduct since the beginning of the current school year (fall 2020) please respond to the next set of questions based on what you feel was the MOST SERIOUS INCIDENT that happened to you in this school year. What was the non-consensual or unwanted sexual contact you



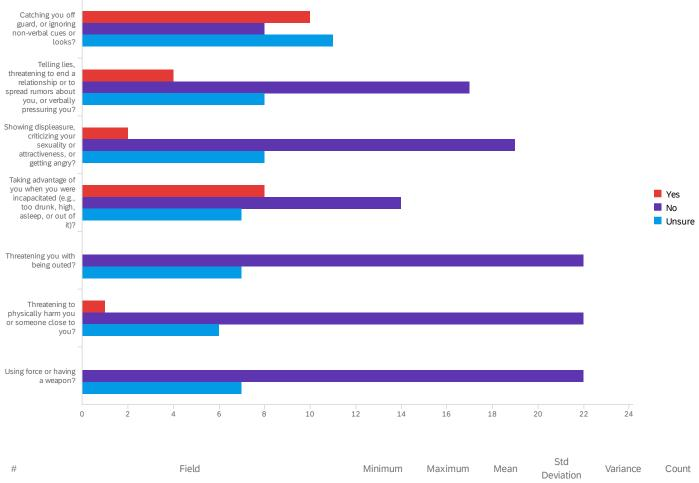
experienced?

#	Field	Minimum	Maximum	Mean	Std Deviation	Variance	Count
1	Someone fondled, kissed, or rubbed up against the private areas of my body or removed some of my clothes even though I didn't want to	1.00	3.00	2.03	0.89	0.79	29
2	Someone TRIED to sexually penetrate me (i.e. someone tried to put a penis or insert fingers or objects into my vagina or anus) even though I didn't want to	1.00	3.00	2.66	0.66	0.43	29
3	Someone sexually penetrated me (i.e. someone put a penis or inserted fingers or objects into my vagina or anus) even though I didn't want to	1.00	3.00	2.66	0.60	0.36	29
4	Someone TRIED to perform oral sex on me or make me give them oral sex even though I didn't want to	1.00	3.00	2.69	0.65	0.42	29

#	Field	Minimum	Maximum	Mean	Std Deviation	Variance	Count
5	Someone performed oral sex on me or made me give them oral sex even though I didn't want to	1.00	3.00	2.67	0.65	0.42	30

#	Field	This happened	I think this happened, but I'm unsure	This did not happen	Total
1	Someone fondled, kissed, or rubbed up against the private areas of my body or removed some of my clothes even though I didn't want to	37.93% 11	20.69% 6	41.38% 12	29
2	Someone TRIED to sexually penetrate me (i.e. someone tried to put a penis or insert fingers or objects into my vagina or anus) even though I didn't want to	10.34% 3	13.79% 4	75.86% 22	29
3	Someone sexually penetrated me (i.e. someone put a penis or inserted fingers or objects into my vagina or anus) even though I didn't want to	6.90% 2	20.69% 6	72.41% 21	29
4	Someone TRIED to perform oral sex on me or make me give them oral sex even though I didn't want to	10.34% 3	10.34% 3	79.31% 23	29
5	Someone performed oral sex on me or made me give them oral sex even though I didn't want to	10.00% 3	13.33% 4	76.67% 23	30

Showing rows 1 - 5 of 5

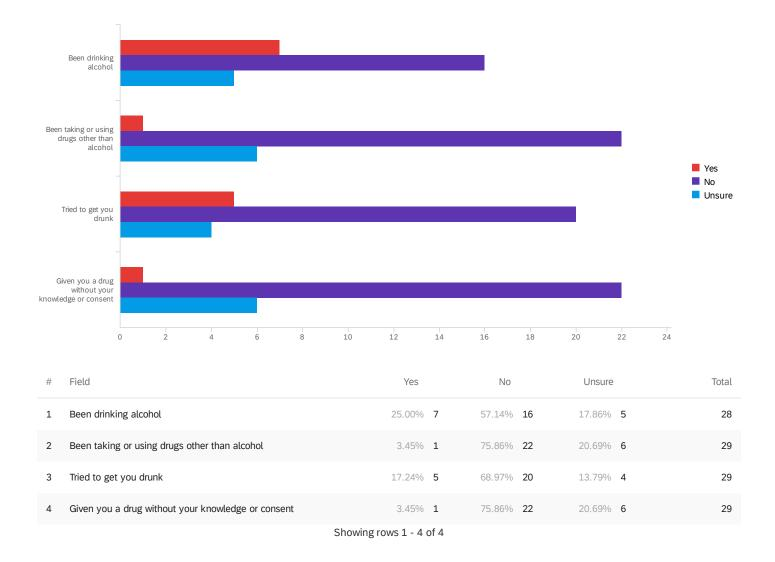


Q19 - Did the person(s) who did one or more of the behaviors listed above do them by:

					Deviation		
1	Catching you off guard, or ignoring non-verbal cues or looks?	1.00	3.00	2.03	0.85	0.72	29
2	Telling lies, threatening to end a relationship or to spread rumors about you, or verbally pressuring you?	1.00	3.00	2.14	0.63	0.39	29
3	Showing displeasure, criticizing your sexuality or attractiveness, or getting angry?	1.00	3.00	2.21	0.55	0.30	29
4	Taking advantage of you when you were incapacitated (e.g., too drunk, high, asleep, or out of it)?	1.00	3.00	1.97	0.72	0.52	29
5	Threatening you with being outed?	2.00	3.00	2.24	0.43	0.18	29
6	Threatening to physically harm you or someone close to you?	1.00	3.00	2.17	0.46	0.21	29
7	Using force or having a weapon?	2.00	3.00	2.24	0.43	0.18	29

#	Field	Yes	No	Unsure	Total
1	Catching you off guard, or ignoring non-verbal cues or looks?	34.48% 10	27.59% 8	37.93% 11	29
2	Telling lies, threatening to end a relationship or to spread rumors about you, or verbally pressuring you?	13.79% 4	58.62% 17	27.59% 8	29
3	Showing displeasure, criticizing your sexuality or attractiveness, or getting angry?	6.90% 2	65.52% 19	27.59% 8	29
4	Taking advantage of you when you were incapacitated (e.g., too drunk, high, asleep, or out of it)?	27.59% 8	48.28% 14	24.14% 7	29
5	Threatening you with being outed?	0.00% 0	75.86% 22	24.14% 7	29
6	Threatening to physically harm you or someone close to you?	3.45% 1	75.86% 22	20.69% 6	29
7	Using force or having a weapon?	0.00% 0	75.86% 22	24.14% 7	29

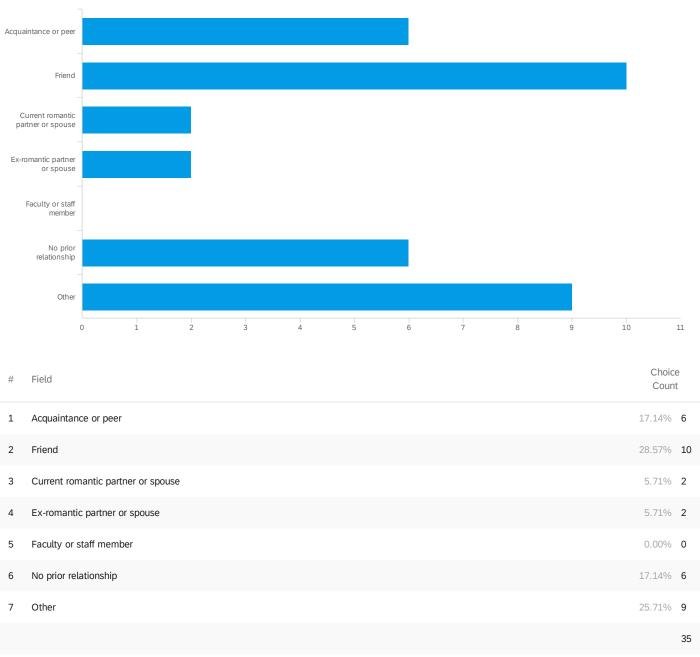
Showing rows 1 - 7 of 7



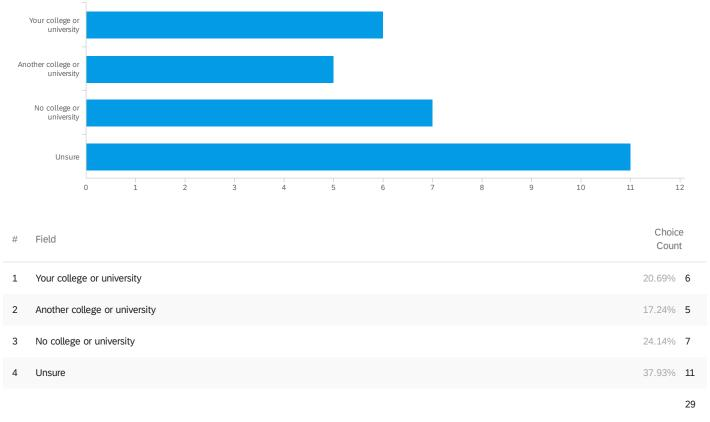
Q20 - Just prior to the incident, had the person(s): (select all that apply)

Q21 - What is or was your relationship with the person(s) who conducted this unwanted

behavior? (select all that apply)

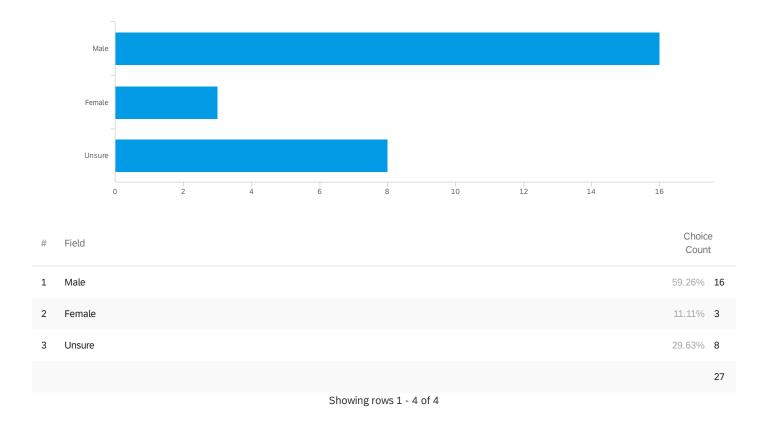


Showing rows 1 - 8 of 8



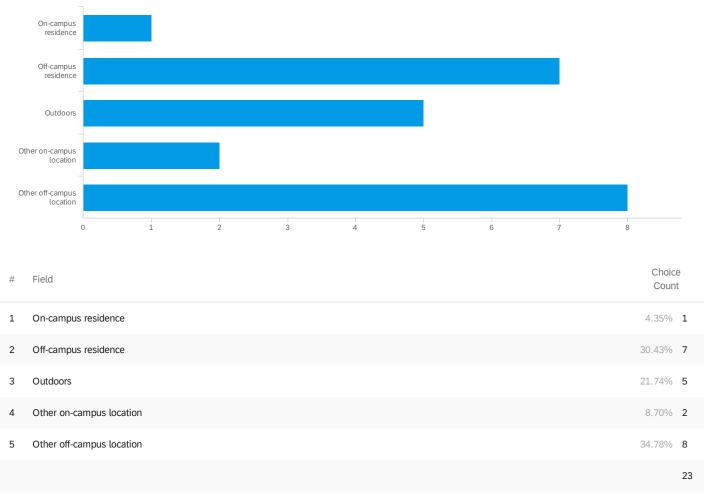
Q22 - Was the person(s) affiliated with: (select all that apply)

Showing rows 1 - 5 of 5

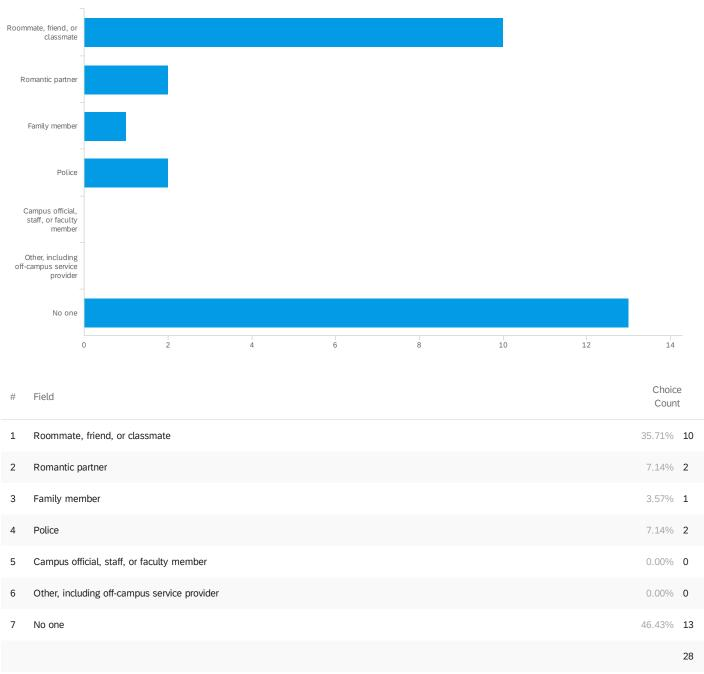


Q23 - What was the sex of the individual(s)? (select all that apply)

Q24 - Where did the incident occur?



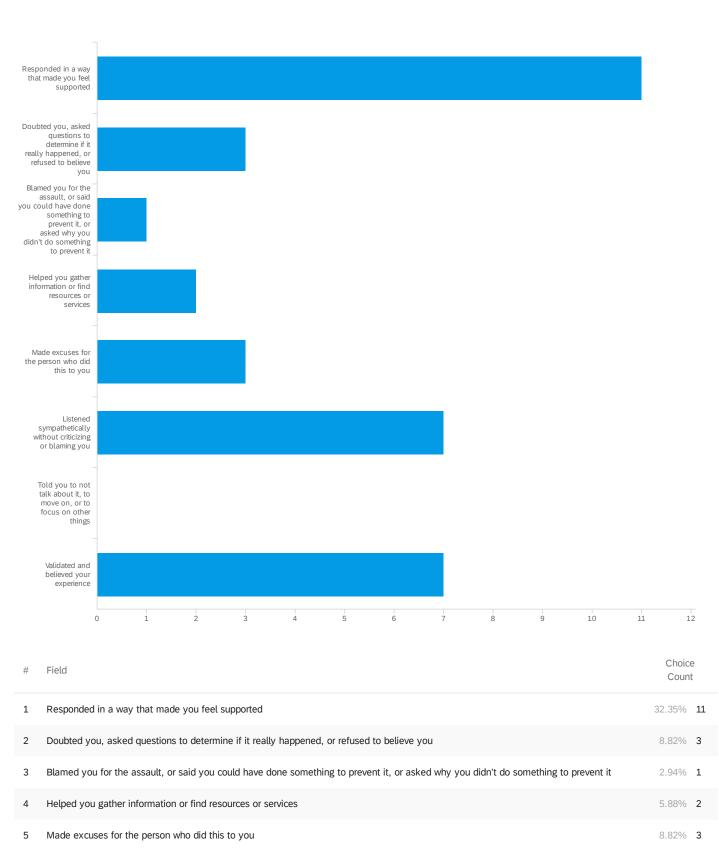
Showing rows 1 - 6 of 6



Q25 - Who did you tell about the incident? (select all that apply)

Showing rows 1 - 8 of 8

Q26 - What kind of responses did you receive from those you told or reported to? (select



all that apply)

#	Field	Choice Count	
6	Listened sympathetically without criticizing or blaming you	20.59%	7
7	Told you to not talk about it, to move on, or to focus on other things	0.00%	0
8	Validated and believed your experience	20.59%	7
			34

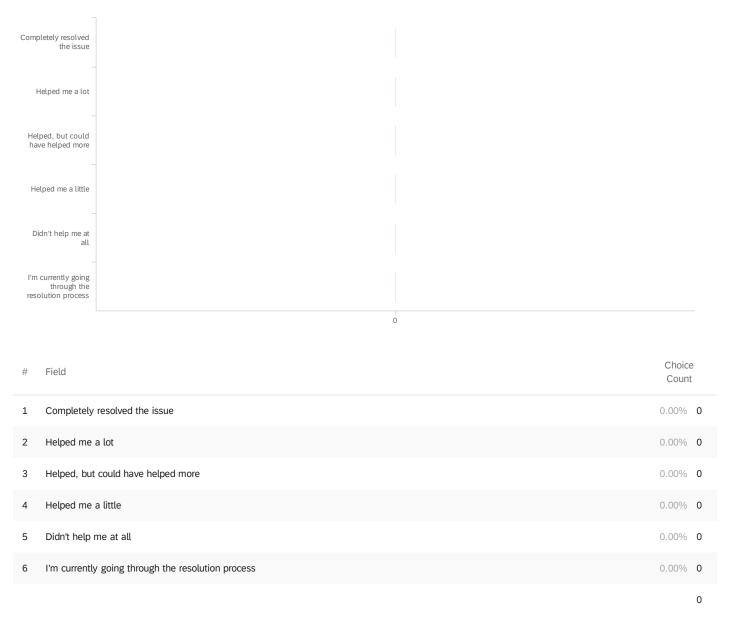
Showing rows 1 - 9 of 9



Q27 - Did you use the school's formal procedures to report the incident(s)?

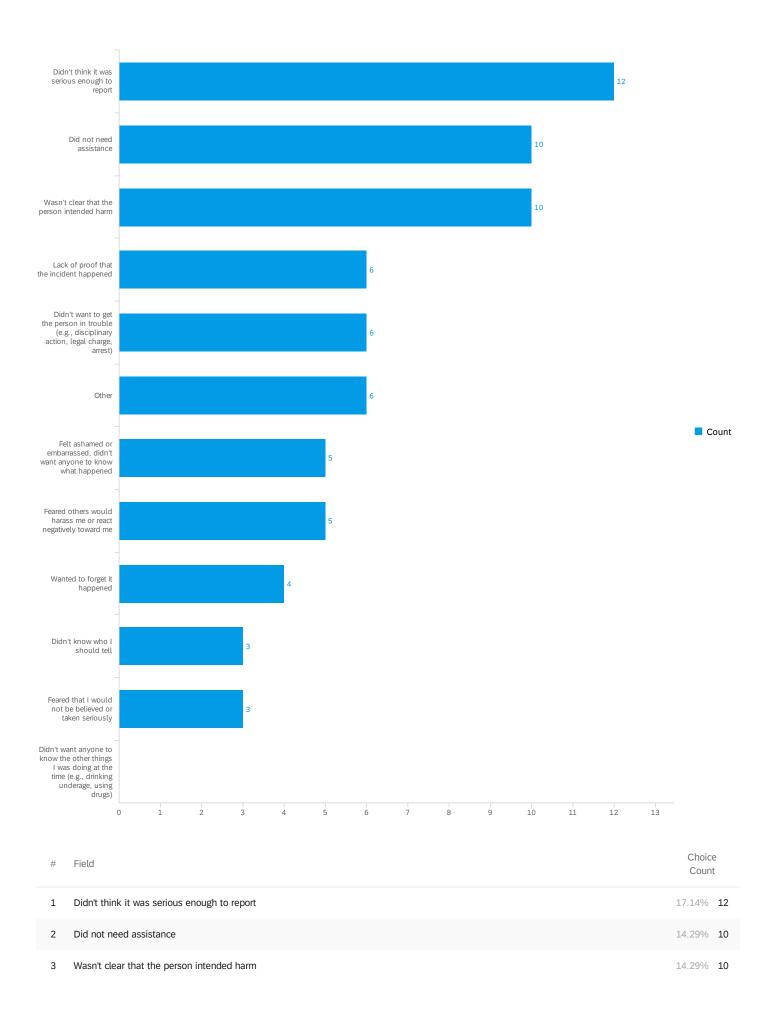
Showing rows 1 - 3 of 3

Q28 - Did the school's formal procedures help you resolve the issue?



Showing rows 1 - 7 of 7

Q29 - It is common to have mixed feelings when deciding whether or not to share your experience with someone else. Did any of the following thoughts or concerns cross your mind when you were deciding whether or not to share or report your experience? (select all that apply)

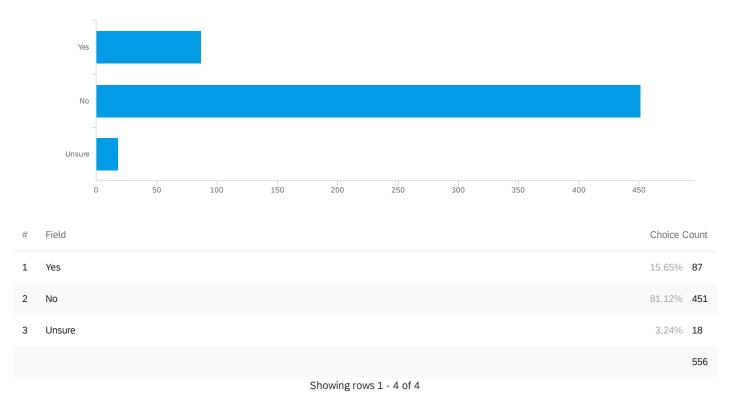


#	Field	Choice Count	-
4	Wanted to forget it happened	5.71%	4
5	Felt ashamed or embarrassed, didn't want anyone to know what happened	7.14%	5
6	Lack of proof that the incident happened	8.57%	6
7	Didn't know who I should tell	4.29%	3
8	Feared that I would not be believed or taken seriously	4.29%	3
9	Didn't want to get the person in trouble (e.g., disciplinary action, legal charge, arrest)	8.57%	6
10	Feared others would harass me or react negatively toward me	7.14%	5
11	Didn't want anyone to know the other things I was doing at the time (e.g., drinking underage, using drugs)	0.00%	0
12	Other	8.57%	6
			70

Showing rows 1 - 13 of 13

Q30 - Has anyone had or attempted to have unwanted sexual contact with you prior to

you going to college?



Q31 - How likely are you to engage in the following behaviors? (This question asks about



your behaviors.)

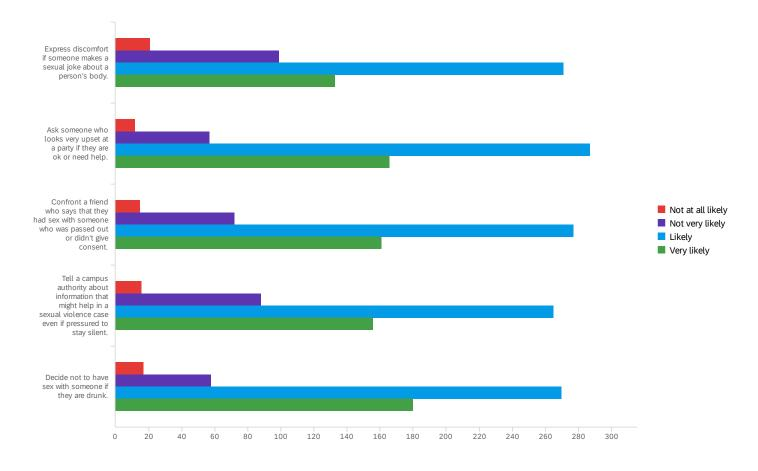
#	Field	Minimum	Maximum	Mean	Std Deviation	Variance	Count
1	Express my discomfort if someone makes a sexual joke about a person's body.	1.00	4.00	3.04	0.82	0.67	539
2	Express my discomfort if someone says that sexual assault victims are to blame for being assaulted.		4.00	3.52	0.72	0.52	538
3	Talk to a friend who I suspect is in a sexually abusive relationship.	1.00	4.00	3.36	0.67	0.45	537
4	Ask someone who looks very upset at a party if they are ok or need help.	1.00	4.00	3.33	0.69	0.48	536
5	Confront a friend who tells me that they had sex with someone who was passed out or didn't give consent.	1.00	4.00	3.48	0.69	0.47	537
6	Tell a campus authority about information I have that might help in a sexual violence case even if pressured by my peers to stay silent.	1.00	4.00	3.33	0.71	0.51	537
7	Ask for verbal consent when I am intimate with someone.	1.00	4.00	3.63	0.66	0.43	538
8	Report a friend who committed sexual violence.	1.00	4.00	3.33	0.73	0.53	536
9	Decide not to have sex with someone if they are drunk.	1.00	4.00	3.67	0.64	0.40	537
10	Help a friend report an incident of sexual violence or abuse.	1.00	4.00	3.70	0.56	0.31	538

#	Field	Not at all likely	Not very likely	Likely	Very likely	Total
1	Express my discomfort if someone makes a sexual joke about a person's body.	3.34% 18	21.52% 116	42.86% 231	32.28% 174	539
2	Express my discomfort if someone says that sexual assault victims are to blame for being assaulted.	2.42% 13	6.13% 33	28.44% 153	63.01% 339	538
3	Talk to a friend who I suspect is in a sexually abusive relationship.	1.30% 7	7.08% 38	45.81% 246	45.81% 246	537
4	Ask someone who looks very upset at a party if they are ok or need help.	1.31% 7	9.14% 49	44.78% 240	44.78% 240	536
5	Confront a friend who tells me that they had sex with someone who was passed out or didn't give consent.	1.49% 8	6.52% 35	34.08% 183	57.91% 311	537
6	Tell a campus authority about information I have that might help in a sexual violence case even if pressured by my peers to stay silent.	2.05% 11	8.19% 44	44.51% 239	45.25% 243	537
7	Ask for verbal consent when I am intimate with someone.	1.86% 10	4.46% 24	22.12% 119	71.56% 385	538
8	Report a friend who committed sexual violence.	1.87% 10	9.70% 52	41.60% 223	46.83% 251	536

#	Field	Not at all likely	Not very likely	Likely	Very likely	Total
9	Decide not to have sex with someone if they are drunk.	1.68% 9	4.10% 22	20.11% 108	74.12% 398	537
10	Help a friend report an incident of sexual violence or abuse.	1.12% 6	1.86% 10	22.68% 122	74.35% 400	538

Q32 - Based on the behavior of your peers, how likely are students at your school to:

(This question asks about your peers' behaviors.)



#	Field	Minimum	Maximum	Mean	Std Deviation	Variance	Count
1	Express discomfort if someone makes a sexual joke about a person's body.	1.00	4.00	2.98	0.78	0.60	524
2	Ask someone who looks very upset at a party if they are ok or need help.	1.00	4.00	3.16	0.70	0.49	522
3	Confront a friend who says that they had sex with someone who was passed out or didn't give consent.	1.00	4.00	3.11	0.74	0.55	525
4	Tell a campus authority about information that might help in a sexual violence case even if pressured to stay silent.	1.00	4.00	3.07	0.76	0.58	525
5	Decide not to have sex with someone if they are drunk.	1.00	4.00	3.17	0.74	0.55	525

#	Field	Not at all likely	Not very likely	Likely	Very likely	Total
1	Express discomfort if someone makes a sexual joke about a person's body.	4.01% 21	18.89% 99	51.72% 271	25.38% 133	524
2	Ask someone who looks very upset at a party if they are ok or need help.	2.30% 12	10.92% 57	54.98% 287	31.80% 166	522
3	Confront a friend who says that they had sex with someone who was passed out or didn't give consent.	2.86% 15	13.71% 72	52.76% 277	30.67% 161	525
4	Tell a campus authority about information that might help in a sexual violence case even if pressured to stay silent.	3.05% 16	16.76% 88	50.48% 265	29.71% 156	525
5	Decide not to have sex with someone if they are drunk.	3.24% 17	11.05% 58	51.43% 270	34.29% 180	525
	Showir	ng rows 1 - 5 of	f 5			

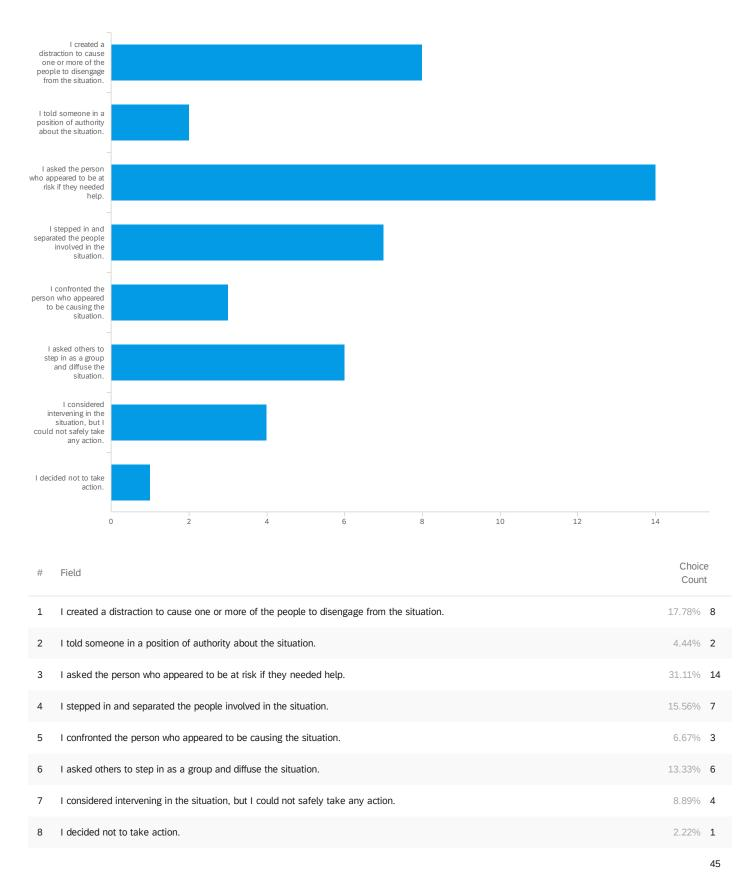
Q33 - Since the beginning of the current school year (fall 2020), have you had a friend or acquaintance tell you that they were the victim of an unwanted sexual experience?

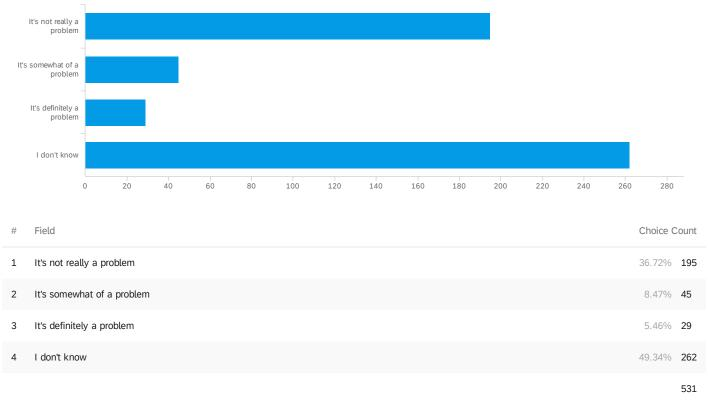


Q34 - Since the beginning of the current school year (fall 2020), have you observed a situation that you believed was, or could have led to, a sexual assault?



Q35 - In response to this situation: (select all that apply)





Q36 - In your opinion, how much of a problem is sexual violence at your school?

Q37 - Since the beginning of the current school year (fall 2020), have you had a casual,

steady, or serious dating or intimate partner (including a spouse)?

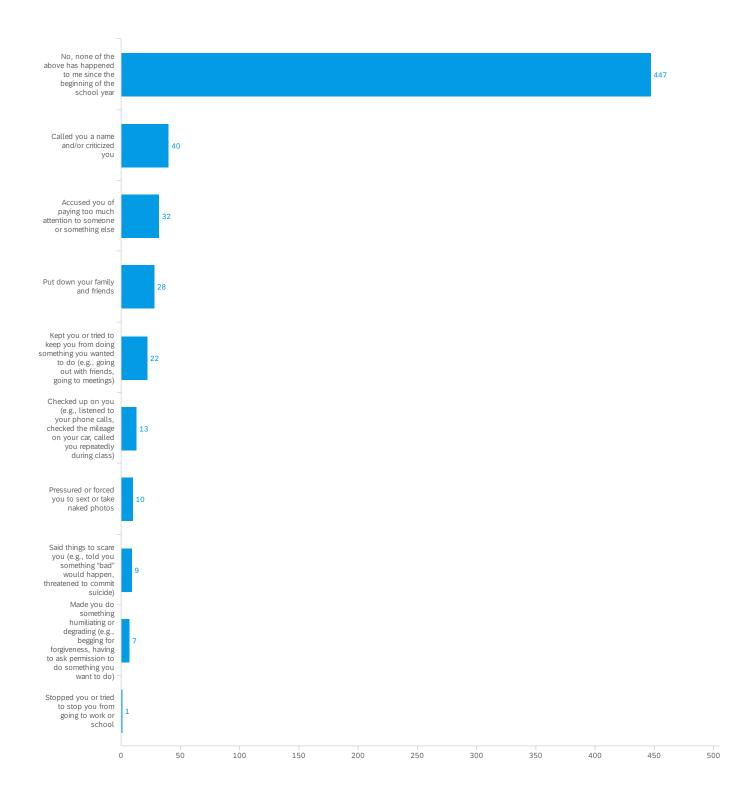
#

1

2



Q38 - Since the beginning of the current school year (fall 2020) has a casual, steady, or serious dating or intimate partner (including a spouse) done any of the following to you? (select all that apply)



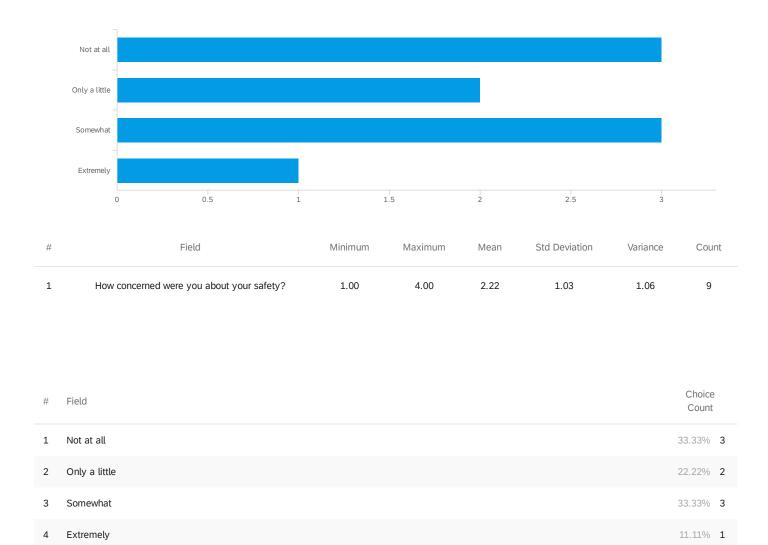
#	Field
---	-------

1	Accused you of paying too much attention to someone or something else	5.25%	32
2	Called you a name and/or criticized you	6.57%	40
3	Put down your family and friends	4.60%	28
4	Said things to scare you (e.g., told you something "bad" would happen, threatened to commit suicide)	1.48%	9
5	Pressured or forced you to sext or take naked photos	1.64%	10
6	Checked up on you (e.g., listened to your phone calls, checked the mileage on your car, called you repeatedly during class)	2.13%	13
7	Kept you or tried to keep you from doing something you wanted to do (e.g., going out with friends, going to meetings)	3.61%	22
8	Stopped you or tried to stop you from going to work or school	0.16%	1
9	Made you do something humiliating or degrading (e.g., begging for forgiveness, having to ask permission to do something you want to do)	1.15%	7
10	No, none of the above has happened to me since the beginning of the school year	73.40%	447
			609

Q39 - Since the beginning of the current school year (fall 2020) has a casual, steady, or serious dating or intimate partner (including a spouse) done any of the following to you? slapped you? pushed or shoved you? hit you with a fist or something hard? kicked you? hurt you by pulling your hair? slammed you against something? tried to hurt you by choking or suffocating you? beaten you? burned you on purpose? used a knife, gun, or other weapon on you?



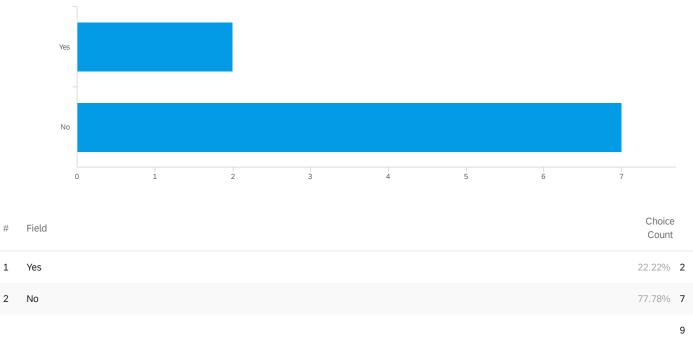
Showing rows 1 - 3 of 3



Q40 - How concerned were you about your safety?

9

Q41 - Did you seek services or contact a hotline after the incident?





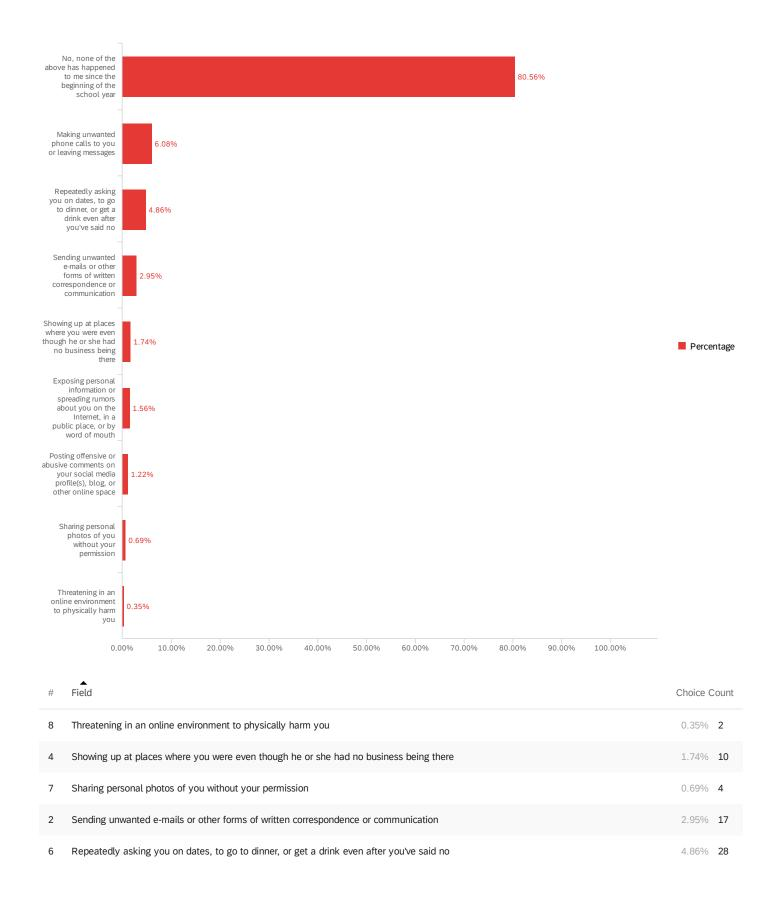
Q42 - Were you physically injured in the incident?

Q43 - Did you seek medical attention?



Q44 - Since the beginning of the school year (fall 2020) has ANY PERSON frightened,

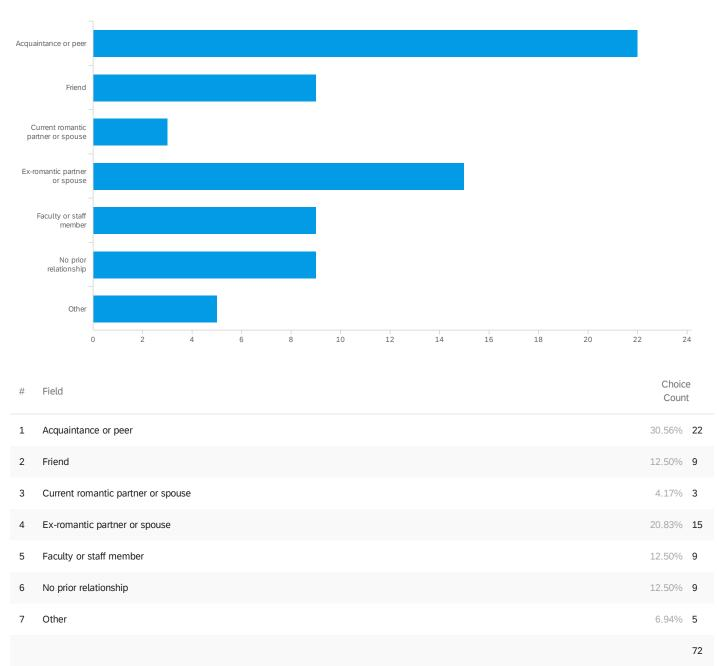
concerned, angered, or annoyed you by: (select all that apply)



	▲
#	Field

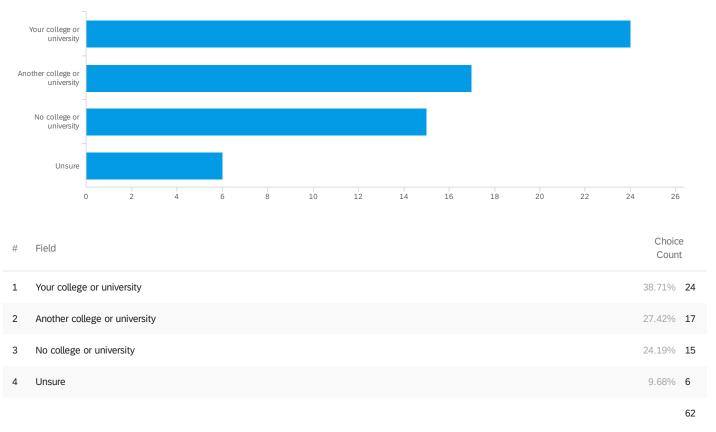
3	Posting offensive or abusive comments on your social media profile(s), blog, or other online space	1.22%	7
9	No, none of the above has happened to me since the beginning of the school year	80.56%	464
1	Making unwanted phone calls to you or leaving messages	6.08%	35
5	Exposing personal information or spreading rumors about you on the Internet, in a public place, or by word of mouth	1.56%	9
			576
	Showing rows 1 - 10 of 10		

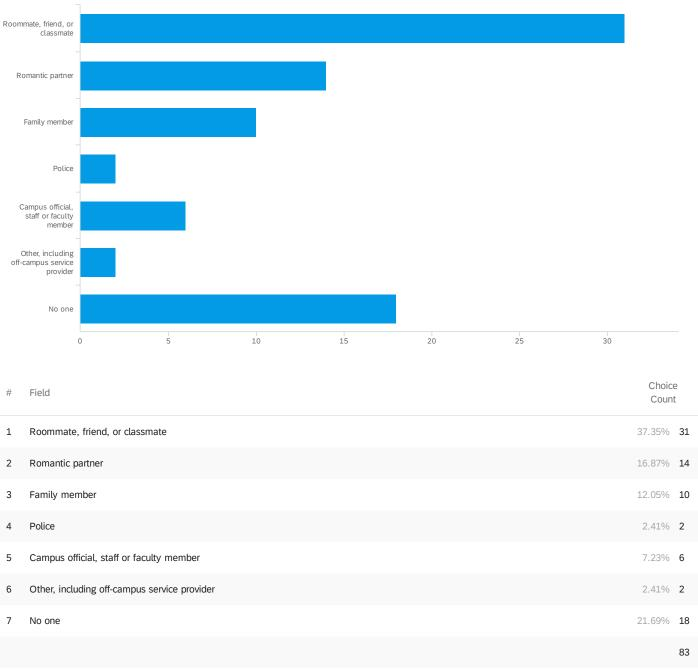
Q45 - What is/was your relationship with the person who conducted this unwanted



behavior? (select all that apply)

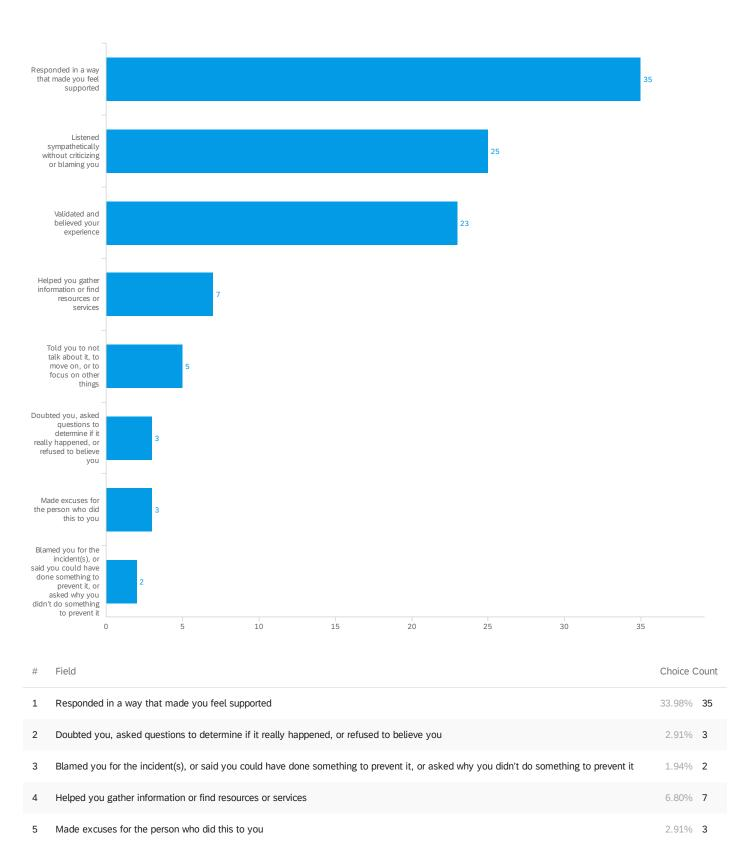
Q46 - Was this person affiliated with:





Q47 - Who did you tell about the incident? (select all that apply)

Q48 - What kind of responses did you receive from those you told or reported to? (select



all that apply)

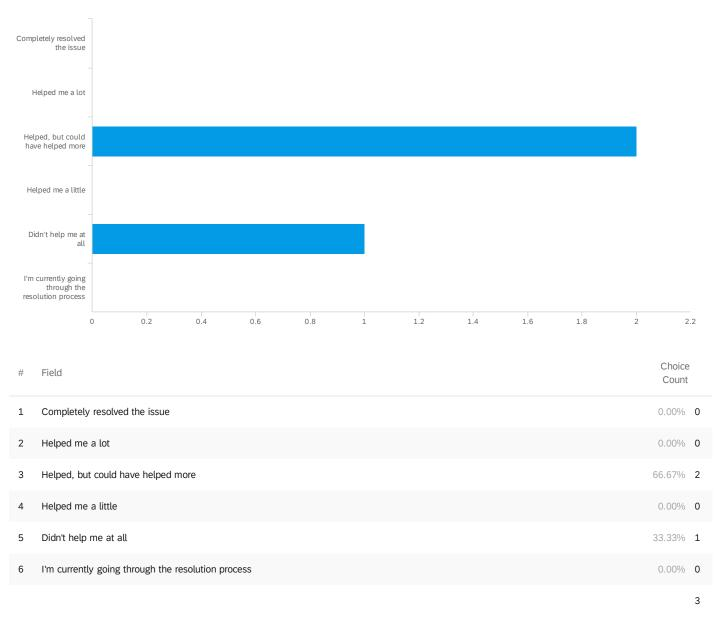
Field	

Choice Count

6	Listened sympathetically without criticizing or blaming you	24.27%	25
7	Told you to not talk about it, to move on, or to focus on other things	4.85%	5
8	Validated and believed your experience	22.33%	23
			103



Q49 - Did you use the school's formal procedures to report this incident(s)?



Q50 - Did the school's formal procedures help you resolve the issue?

Showing rows 1 - 7 of 7

End of Report